

Ethnobotanical indigenous knowledge of Tehsil Charhoi, District Kotli, Azad Jammu and Kashmir, Pakistan

Usman Arif, K.H. Bhatti, M. Ajaib, Nasir Aziz Wagay, M. Majeed, Jamal Zeb, Anmol Hameed and Jawad Kiani

Correspondence

Usman Arif¹, K.H. Bhatti¹, M. Ajaib², Nasir Aziz Wagay³, M. Majeed¹, Jamal Zeb¹, Anmol Hameed¹ and Jawad Kiani⁴

- ¹Department of Botany, University of Gujrat, Gujrat, Pakistan
- ²Department of Botany, Mirpur University of Science and Technology (MUST), Mirpur, Azad Jammu and Kashmir, Pakistan
- ³Department of Botany, Government Degree College Baramulla, J&K
- ⁴Department of Chemistry, Mohi-ud-Din Islamic University (MIU), Nerian Sharif, Azad Jammu and Kashmir, Pakistan

*Corresponding Authors: usmanbotany76@gmail.com

Ethnobotany Research & Applications 22:50 (2021)

Databases and Inventories

Abstract

Background: Wild plants are used a lot by the local people of Azad Jammu and Kashmir (AJ&K), Pakistan, for different purposes in daily life. It has been published by various researchers that AJ&K, Pakistan is enriched with wild medicinal flora on the basis of surveys conducted in various parts but some areas are still unexplored.

Methods: The present study was conducted from March 2019 to April 2020 and 60 native informants were interviewed from different sites of Tehsil Charhoi. Ethnomedicinal data was collected using a semi-structured questionnaire.

Results: In ethno-botanical survey total 100 species of plant were documented that belonging to 52 families and 90 genera. Moraceae was the dominant family in the study area that included 7 species (13.46%). In present ethnobotanical survey total 16 plant parts were utilized for preparation of traditional remedies against for various ailments. The most used plant parts were leaves (28%), followed by roots (18%), fruits (12%), bark, seeds and whole plants (8% each), stems (4%), flowers, wood and latex (3% each), and resin, rhizomes, pods, tubers, gum and aerial parts (1% each). We evidenced a total 18 kinds of preparations curing various diseases with paste (59%) being the most common. The Use Value (UV) index ranged from 0.2 to 0.96. Highest UV was reported for Cuscuta reflexa Roxb. (0.96) whereas lowest UV was reported for Rhamnus triquetra (Wall) Brandis. The Relative Frequency of Citation (RFC) values ranged 0.03 to 0.55. The highest RFC value was obtained for Ficus benghalensis L. (0.55) while Gloriosa superba L. (0.03) had the lowest value. The Informant Consensus Factor (ICF) values ranged 0.21 to 0.68. Diseases were classified into 17 different categories. The high ICF value recorded for jaundice and hepatitis whereas low ICF value for cardiac problems. The highest Fidelity Level (FL) value of Viola canescens Wall (97.1%) was helpful for colds, flu, coughs, constipation, and jaundice. In present study out of 100 medicinal plant species 30 plant species were also utilized for other than medicinal purposes like vegetable, fruit, fodder, fuel, furniture, making agriculture tools, house thatching, walking sticks and handicrafts. In direct matrix ranking of multipurpose species (DMRMS) Dodonaea viscosa (L.) Jacq. r nked first according to information provided by 10 informants.

Conclusion: It has been concluded that Tehsil Charhoi, District Kotli, Azad Jammu and Kashmir are rich sources of wild plants used to treat various ailments. There is need to build awareness among local people about the value of medicinal plants and the publication of ethno-botanical information forms the basis for the development of innovative drugs.

Keywords: Charhoi, Indigenous, Ethnobotany, Wild, Kotli

Background

Green plants are the transducers and primary producers on this planet earth and all animals including human beings are dependent upon them. Medicinal plants are being used to treat almost all types of ailments from prehistoric times (Akinyemi et al. 2006, Wagay et al. 2014). Plants are utilized as primary medications to cure various diseases even in most of the rural areas of well-developed countries (Chitme et al. 2004). Most of the allopathic medicines are based on medicinal plants (Qureshi et al. 2007, Ajaib & Khan 2014). Almost 2000 species of plants were utilized in Homeopathy, Ayurvedic and Unani systems of medicines (Kritikar & Basu 2001). Residents of farflung areas are often dependent on ethnomedicinal knowledge for the cure of various diseases. Plants also provide food, shelter, fodder, firewood, and lumber (Abbas et al. 2020). Ethnobotanical knowledge preserved in the form of documentation with the efforts of the ethnobotanists before its extinction will be highly useful for future generations (Rao & Henry 1997). An ethnobotanical study also aids in the identification of the aromatic and medicinally important plants, hence forming the basis for drug discovery. Allopathic drugs are mostly derived from the extracts of these ethno-medicinally important plants (Rashid & Arshad 2002). Chemicals produced in plants contain wide range of medicinal properties (Wagh & Jain 2020). Interactions between humans and plants have long been described as a major factor in human civilization, especially in the medical field (Yeung et al. 2020). Pakistan has different climatic, ecological zones and topography. The flora of Pakistan and Azad Jammu and Kashmir is very diverse nearly; there are various types of flowering and non-flowering plants present. It is reported that about 6000 wild flowering plant species are present in Pakistan and Azad Jammu and Kashmir among them 600 are most commonly utilized as good source of medicines (Khan et al. 2012). According to a report made by WHO, 65-80% people of whole world utilized plant for primary health care (Calixto, 2005). In Pakistan about 80% people lives in rural areas and medicinal plants are readily available there (Ahmad et al. 2016). Plants are being used in treatment of various diseases and phytochemicals are bringing used in making of synthetic medicines (Aggarwal 2003). Folk knowledge related to use of plants transmitted orally from one generation to another (Malik & Singh 2019). The traditional ethnobotanical knowledge held by hakims, old age people and passed to the younger generation with the help of verbal communication (Amiri & Joharchi 2013). The literature on the usage of medicinal plant species in ethnobotanical studies empowers us for the formulation of modern medicines which are being used for the treatment of various diseases and for the preservation of these medicinal plants (Calzada & Bautista 2020).

Amjad et al. (2020) documented ethnobotanical uses of 150 plant species having medicinal values. Altaf et al. (2019) explored ethnomedicinal importance of 97 plants that were utilized as therapeutic agents in Tehsil Wazirabad, Gujranwala, Pakistan. Ajaib et al. (2016) recorded 100 plant species that were utilized to treat various ailments in Puna Hills, Tehsil Samahni, Azad Jammu and Kashmir. Sulaiman et al. (2020) investigated 109 traditional medicinal plants of Gokand, District Buner, Pakistan. Ahmadet al. (2012) studied floristic and ethnobotanical research in Senhsa, District Kotli, Azad Jammu and Kashmir, recorded total 112 plant species that belong to 97 genera and 51 families having medicinal importance. Ajaib et al. (2015) investigated the ethnobotanical examination of the medicinal plants of Village Darguti, Tehsil Khuiratta, District Kotli of Azad Jammu and Kashmir, total 100 species of plants were found that were belonging to 47 families having ethnobotanical values. Ajaib and Khan (2014) explored ethnobotanically important trees of District Kotli, Azad Jammu and Kashmir, total 50 species of trees were recorded, related to 49 genera and 24 families. In dicot Moraceae was a very common family having 9 species of plants. We found only one gymnosperm family Pinaceae whereas all other angiosperm families, 2 monocot and 47 dicot tree species having medicinal values. Mahmood et al. (2011) conducted ethnomedicinal research in the Bhimber District of Azad Kashmir and a total of 48 plant species of 22 families were recorded using for ethnomedicinal purposes. Saghir et al. (2001) investigated ethno-botanical knowledge of Chikar and kindred areas of Muzaffarabad, Azad Jammu, and Kashmir, total 54 plant species were recorded in his study that belonged to 48 genera of 44 families having ethnobotanical importance. Ishtiaq et al. (2021) explored 150 plant species that belonging to 58 families having ethnobotanical importance.

According to above mentioned importance and information about medicinal plants, this study helps to records ethno-botanical knowledge of Tehsil Charhoi, District Kotli, Azad Jammu and Kashmir where such work has not

been done up to now and to protect the threatened species and record the ethno-botanical data of those threatened species. This study also helps to create attentiveness among indigenous people about the usage and conservation of ethnobotanically important plant species.

Materials and Methods

Study Area Description

Azad Jammu and Kashmir is region of Kashmir under the control of Pakistan. It is also known as Pakistan Occupied Kashmir (POK) having total area of 13,297 Sq. Kilometers and is situated in the North-East of Pakistan and North-West of India. The Azad Jammu and Kashmir consists of 10 Districts and 32 Tehsils. This state is rich with natural resources and most of the area is hilly. The highest peak of state is Sarwali (6326 m) located in Neelum valley.

The present study was conducted during 2019-2020 in different sites of Tehsil Charhoi, District Kotli, Azad Jammu &Kashmir. The present survey was conducted in Charhoi, Kotli Sohlan, Panjan, Narmah, Dahmal, Kotehra Khanka, Narakot, Saneh Baneh, Narmah, Palahal and Kaladab. Geographically present study area located near latitude 44° 19'44.42" N and longitude 74°1 '21" E (Figure 1).

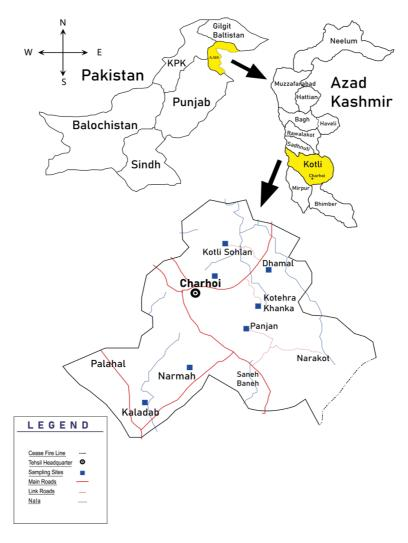


Figure 1. Map of Study area Tehsil Chahoi, District Kotli, Azad Jammu and Kashmir

Charhoi is Tehsil in Kotli District and is one of the most beautiful valleys in Kashmir. The valley of Charhoi is surrounded by high mountains all around. The mountains are covered with Cheer (Pine) plants (*Pinus roxburghii* Sarg.) that increase the beauty of this area. It is 64 kilometers from Mirpur and about 40 kilometers from khuiratta. Narakot, Sanyah, Kaladab, chahwala, Dhamal Bazar, Khanka Kotera, Panjni, are the main places of this area. The temperature of this area varies according to season. The June and July are warmest months of the year. In June the average temperature is 41°C. January is the coldest month, with temperatures averaging 10.1°C. It is bounded by

Indian Occupied Kashmir (Cease Fire Line) in the East, in the south Union Council Poona of Tehsil Samahni, in the North District Kotli, Tehsil Khuiratta of District Kotli is between the East and North, and in the west Union Council Islamgarh of Tehsil Chakswari. The area varies in climate from subtropical type to humid with an average rainfall of about 92.5 mm per month. The average altitude of this area is 840m and it lies in a sub-tropical zone (Anonymous 2020).

Material description

The present study area visited after regular intervals to collect ethnobotanical data. Plant specimens were collected from natural habitats, including complete vegetative and floral characters and took pictures of the habitat and plant that helped in identification. Collected plants were dried, pressed, stored, and finally placed on standard herbarium sheets according to the technique as described by Miller and Nyberg (1995). Field notebook, pencil, cutter, newspapers, plant presser, polythene bags, digging tools and digital camera were used for collection of information.

Collection of data from field

Ethnomedicinal data was collected using a systematic questionnaire. The local inhabitants were interviewed to get data about the use of plants for medicine, food, fuel, fodder, and shelter etc. All ethnomedicinally important plant species were arranged with names of families, names of species, common names and parts utilized. During investigation, data was collected from native people of Tehsil Charhoi, District Kotli, Azad Jammu & Kashmir. Mostly data was collected from old age people that were familiar about the usage of plants. Most people of this area easily understand Kashmiri language so during the guestionnaire this language was used. A new generation of locals who are unaware of the importance of herbal medicines and ethnobotanical knowledge is limited to the elderly. After old age people ethnobotanical knowledge of this area may be extinct so documentation is needed to preserve the data for future generations. The ethnomedicinal information was primarily collected from Herbal practitioners (Hakeems) of this area and additionally information was harvested from housewives. The collected specimens were identified with the help of available floristic literature (Ahmad et al. 2012, Amjad 2015, Ajaib & Khan 2014, Amjad et al. 2017, Amjad & Arshad 2014) and Flora of Pakistan and the collected specimens were classified in accordance of Bentham & Hooker classification. Later the doubtful plant specimens were confirmed by deposited herbarium specimens at the Department of Botany Herbarium, University of Gujrat Pakistan. The Plant List (www.theplantlist.org) was used to obtain the correct nomenclature of collected species of study area. The plant specimens were submitted to Herbarium, Department of Botany, University of Gujrat, Gujrat Pakistan after pasting voucher numbers.

Analysis of data

The ethno-botanical data was evaluated with the help of different quantitative indices to test the similarity and validation, such as Use value (UV), Relative frequency of citation (RFC), Informant consensus factor (ICF), Fidelity level (FL), DMR and Family Index (FI).

Use Value (UV)

The relative importance of given species was collected from the area determined by Use Value (UV). The Use Value (UV) was calculated with the help of a formula extracted from previous paper of Umair *et al.* (2017).

 $UV = \Sigma Ui / N$

Where, Ui = Informant mentioned number of uses of a given species. N = Total number of informants.

Relative frequency of citation (RFC)

It indicates the medicinal importance of plants of specific area which is measured in the form of relative frequency of citation (RFC) by following the protocol of Umair *et al.* (2017).

RFC = FC / N

Where, FC is the informants reporting the number of uses of a species. N = is the total number of informants.

Fidelity level (FL)

The fidelity level (FL) of the records, illustrates percentage of informers demanding the any use of a specific plant for the similar main purpose or ailment group and compared with entire described practices of all species of plant

to treat the similar group of ailments. Its formula is as under and extracted from previous work of Amjad *et al.* (2017).

FL (%) = (Np / N) X 100

Where, Np is the number of people who claim to use the plant species for a disease. N = is the number of people who use plants for any kind of disease.

Informant consensus factor (ICF)

Informant consensus factor (ICF) was determined for every group of ailments to recognize compromise of informers on the described ethno-medicinal usages for every group and ICF was calculated by following formula of Giday *et al.* (2009).

Nur - Nt / (Nur - 1)

Where, Nur is the number of use reports for any disease category. Nt = is the number of species used.

Direct matrix ranking (DMR)

Data matrix ranking (DMR) analysis was measured to find the several usages of given plants. DMR analysis describes multiple usages of one plant for various purposes as told by the local communities. Plant species used for several dedications other than medicinal use. For example, food, vegetables, fodder, fuel, and shelter (Ishtiaq *et al.* 2013).

Family index

Family Index (FI) with maximum number of plant species used belonging to a specific family was calculated from collected records and designated in graphic approach. The ranking of plant families is based on the number of species (Rahman *et al.* 2020).

Results and Discussion

Documentation of ethno-botanical flora

The present research work was conducted during 2019-2020 to collect ethno-botanical knowledge of Tehsil Charhoi, District Kotli, Azad Jammu and Kashmir. During a field survey total 100 plant species were collected that belong to 52 families and 90 genera. Similarly, Ajaib *et al.* (2015) studied 100 plant species of Darguti, Tehsil Khuiratta, Azad Jammu and Kashmir. Shabir *et al.* (2017) investigated 98 plant species of Devi Gali, District Poonch, Azad Jammu and Kashmir. The most dominant family was Moraceae in the study area including 7 species (13.46%). According to previous research of Ajaib and Khan (2014) Moraceae was dominant family in District Kotli that including 9 species. The second most dominant family in the study area was Euphorbiaceae that including 6 species (11.53%). Solanaceae and Asteraceae includes 5 species in each (9.61%), Amaranthaceae and Lamiaceae included 4 species in each (9.61%), Brassicaceae, Mimosaceae, Papilionaceae, Rhamnaceae and Apocynaceae included 3 species in each (5.76%), Acanthaceae, Asclepiadaceae, Caesalpiniaceae, Malvaceae, Menispermaceae, Poaceae, Pteridaceae and Tiliaceae includes 2 species in each (3.84%), while remaining families includes 1 species in each (Figure 2). The present ethno-botanical flora was including only 1 Gymnosperm, 2 Pteridophytes and 97 Angiosperms (Ajaib & Khan 2014). Details on all species are given in Table 1.

Demographic data of Informants

In present survey total 60 native informants were selected for ethno-botanical data collection. Among them, 30 men (50 %), 20 women (33.33 %) and 10 herbal practitioners (16.16 %) were interviewed to collect ethno-botanical data. The informants were belonging to 3 main age groups (i) 20 to 40, (ii) 40 to 60 and (iii) 60 to 80 years old. Most of the informants were between age group 60-80 (30), 20 between age group 40-60 and 10 between age group 20-40 year (Figure 3). Similarly, Tesfaye et al. (2020) investigated traditional medicinal plants used in Ethopia. In this survey 48 herbal practitioners (37 men and 5 women) of different age groups (30 to 80 years) were randomly selected for the collection of ethnobotanical knowledge. Data collected by semi-structured interview or openended questions, information related to plants were collected and write on field notebook. Most of ethno-botanical was collected from old age peoples because old age peoples were more familiar about use of medicinal plants as compared to young generation. The traditional ethnobotanical knowledge held by hakims, old age people and passed to the younger generation with the help of verbal communication (Amiri and Joharchi, 2013).

Table 1. Plant names, family names, mode of preparation and uses

Family name	Botanical name	Common name	Habit	Cultivated status	Part used	Mode of preparation	UV	RFC	Uses
Amaranthaceae	Achyranthes aspera L. UOG-788	Puth Kanda	Н	Wild	Whole plant, Ash, Leaves, Roots	Decoction, Powder, Ash	0.91	0.53	Rheumatic, diabetic, cough, asthma, skin irritation, joints pains, piles, boil, abscess, stomachic, digestant, pneumonia, toothache, anti-fertility.
Fabaceae	Acacia modesta Wall. UOG-790	Phalai	Т	Wild	Wood, Leaves, Resin	Paste	0.74	0.43	Waist pain, clean teeth, tonic and stimulant.
Pteridaceae	Adiantum capillus-veneris L. UOG-791	Maidenhair fern	Н	Wild	Fronds	Tea, Paste	0.36	0.18	Antidandruff, astringent, febrifuge, cough, bronchitis, snakebites, headache, chest pains.
Pteridaceae	Adiantum incisum Forssk. UOG-792	Putramchari	Н	Wild	Fronds	Paste, Juice	0.33	0.16	Cough, diabetes, skin diseases, fever.
Amaranthaceae	Aerva javanica (Burm. f.) Juss. ex J.A. Schultes UOG-793	Boi	S	Wild	Leaves and roots	Paste, Decoction, Extract	0.53	0.13	Pimples, kidney disorders, rheumatism, toothache, eye problems.
Lamiaceae	Ajuga integrifolia Buch Ham. UOG-794	Kori buti	Н	Wild	Leaves, Roots	Juice, Extract, Powder	0.57	0.33	Stomachache, blood purifier, abdominal pain, malaria, jaundice, mouth ulcer, burns, boils, stop bleeding, inflammation, dysentery, diarrhea.
Fabaceae	Albizzia lebbeck (L.) Bth. UOG-795	Shirin	Т	Wild	Seeds, Leaves, Bark	Powder, Smoke, Extract	0.62	0.36	Headache, Kehn, stomach pain, antiseptic, cough, pile, diarrhea, eye problems, boil, diabetes.
Amaryllidaceae	Allium jacquemontii Kunth UOG-796	Jangli Piyaz	Н	Wild	Bulb	Extract	0.66	0.33	Blood cholesterol level, digestive system, circulatory system.
Amaranthaceae	<i>Amaranthus viridis</i> L. UOG-797	Gunahr	Н	Wild	Leaves, Seeds	Extract, Infusion, Sap	0.73	0.36	Constipation, anti-snake bite, laxative, backache, purify blood, eye infection.
Apiacceae	Anethum graveolens L. UOG-798	Soya	Н	Cultivated	Whole plant	Powder, Raw seeds	0.6	0.3	Increase milk production in females, useful in digestion.
Acanthaceae	<i>Barleria cristata</i> L. UOG-799	Kali Barenker	S	Wild	Leaves, Root	Juice, Decoction, Paste	0.63	0.31	Anemia, tooth pain, inflammation, wound, snake bite, fever, diabetes, tuberculosis, cold, flu, diaphoretic, antibacterial and expectorant.
Bombaceae	Bombax ceiba L. UOG-800	Simbal	T	Wild	Wood, Bark, Fruit, Root	Paste, Powder, Juice	0.8	0.46	Body weakness, increase muscle strength, pimples, skin lesions, sore joins, diarrhea, constipation, piles, gynaecological disorder, stomach ache, kidney and bladder ulcer.
Fabaceae	<i>Bauhinia variegata</i> L. UOG-801	Kalyar	Т	Wild	Flowers, Floral buds,	Juice, Decoction, Paste	0.86	0.43	Diarrhea, dysentery, wound, skin disorders, ulcers, worms, dyspepsia, piles, regularize

					Leaves, Bark, Roots				menstrual cycle, carminative, obesity, laxative, anthelmintics, tonic.
Brassicaceae	Brassica campestris L. UOG-802	Sarson	Н	Cultivated	Leaves, Whole plant, Seed oil	Decoction, Powder, Oil	0.7	0.23	Constipation, leucorrhoea, menstrual disorder, body weakness, antimicrobial and anti-lice.
Nyctaginaceae	<i>Boerhavia diffusa</i> L. UOG-803	Tangri	Н	Wild	Roots, Whole plant	Powder, Decoction, Paste, Juice	0.55	0.41	Jaundice, ulcers, eye disorders, dysentery, arthritis, respiratory diseases, diabetes, inflammation, anemia, gonorrhea.
Papilionaceae	Butea monosperma Taub. UOG-804	Chachra	T	Wild	Leaves,Flowe r, Seeds, Gum	Juice, Decoction	0.9	0.45	Diarrhea, dysentery, ulcers, swellings, ringworm, cold, cough, boils, pimples, wounds, leucorrhoea, control bleeding, abortion pain, wormicide.
Buddlejaceae	Buddleja asiatica Lour. UOG-805		S	Wild	Leaves, Wood, Bark, Root, Whole plant	Juice, Decoction, Paste	0.53	0.13	Skin diseases, malaria, reduce fever, premature abortion, tumors.
Asclepiadaceae	Calotropis procera (Aiton) Dryand. UOG-806	Akk	S	Wild	Root, Flower, Latex, Bark	Paste, Powder, Juice	0.86	0.43	Earache, arthritis, skin diseases, snake bites, leprosy, elephantiasis, cold, cough, asthma.
Cannabaceae	Cannabis sativa L. UOG-807	Bhang	Н	Cultivated/ Wild	Flowers, Leaves, Fibers	Powder	0.8	0.33	Asthma, tetanus, hemorrhages, gonorrhea, nervous disorders, narcotics, painkiller, nausea, vomiting.
Apocynaceae	Carissa spinarum L. UOG-808	Granda	S	Wild	Fruit, Leaves, Roots	Decoction, Powder, Extract	0.85	0.28	Asthma, jaundice, kidney pain, cardiac problems, stimulant, urine blockage, urinary bladder, remittent fever, liver disorders, blood deficiencies, wounds, sores, stomachic, purgative
Caricaceae	Carica papaya L. UOG-809	Popita	Т	Cultivated	Leaves, Fruits, Seeds	Juice, Extract, Paste, Decoction	0.76	0.31	Dengue fever, digestion, diarrhea, high blood pressure, diabetes, hypertension, warts, wounds, dysentery, vermifuge.
Fabaceae	Cassia fistula L. UOG-810	Amaltas	T	Wild	Pods, Leaves, Bark, Seeds	Pulp, Juice	0.66	0.16	Abdomen pain, habitual constipation, purgative, laxative, malaria, diabetes, blood poisoning, skin problems.
Apocynaceae	Catharanthus roseus (L.) G. Don. UOG-811	Sada bahar	Н	Ornamental	Leaves, Flower, Root, Stem	Decoction, Juice, Extract	0.84	0.35	Diabetes, wounds, dysmenorrhea, piles, nasal and mouth bleeding, high blood pressure, irregular menstruation, dysentery, diarrhea, anticancer.
Vitaceae	Cayratia trifolia (L.) Doman UOG-812	Amalbel	S	Wild	Fruit, Leaves, Roots	Decoction, Paste, Juice, Infusion	0.7	0.23	Snake bite, fever, boils, aphrodisiac, scurvy, muscular pain, itch, dandruff, inflammation, diabetes, ulcer, blood purifier, carminative, expectorant.

Chenopodiaceae	Chenopodium album L. UOG-813	Bathu	Н	Wild	Leaves, Seeds, Roots, Stems	Poultice, Juice, Tea, Paste	0.8	0.33	Bug bites, rheumatic joints, feet swelling, urinary problems, sunburn, bloody dysentery, stomachache, diarrhea, burns, constipation.
Asteraceae	Cirsium arvense (L.) Scopoli. UOG-814	Leh	Н	Wild	Root, Leaves	Paste, Decoction, Chewing	0.46	0.11	Toothache, astringent, tonic, antiphlogistic, hepatic, worms, antiplogistic, indigestion.
Menispermaceae	Cissampelos pareira L. UOG-815	Battal Bel	Н	Wild	Root, Leaves, Rhizome	Decoction, Paste, Juice, Infusion	0.82	0.48	Relief tooth pain, leucorrhoea, snake bite, carminative, astringent, diuretic, expectorant, sedative, febrifuge, oblivision, gastrointestinal problems, fever, cold, typhoid fever, anticonjunctivitis.
Labiatae	Colebrookea oppositifolia Smith. UOG-816	Chitti Suhali	S	Wild	Leaves, Root	Juice, Poultice, Decoction	0.4	0.06	Wounds, bruises, fever, headache, dysentery, epilepsy, ulcers.
Commelinaceae	Commelina benghalensis L. UOG-817	Chura	Н	Wild	Leaves, Root	Decoction, Juice, Sap, Poultice	0.72	0.3	Skin swelling, leprosy, laxative, infertility, stomach problems, eye ailments, burns and sore throat.
Malvaceae	Corchorus aestuans L. UOG-818	Jangli jute	Н	Wild	Whole plant, Leaves, Seeds	Extract, Sap	0.4	0.06	Gonorrhea, stomach ache, pneumonia, urethral discharges, headache.
Cuscutaceae	Cuscuta reflexa Roxb. UOG-819	Neela tari	Н	Wild	Whole plant	Powder, Juice, Infusion, Decoction	0.96	0.48	Astringent, purgative, anthelmintic, baldness, wound, anti-lice, hair tonic, diarrhea, itches, sores, gout, joint pains, skin itching, jaundice, skin diseases, cough, blood purification, fever, menstruation bleeding.
Cyperaceae	Cyperus rotundus L. UOG-820	Deela	Sd	Wild	Leaves, Rhizome, Root	Paste, Extract	0.76	0.38	Wounds, fever, increase milk secretion, treat stomach, bowel and inflammatory diseases
Poaceae	Cynodon dactylon Pers. UOG-821	Khabal	Н	Wild	Whole plant	Decoction, Juice	0.64	0.26	Fever, syphilis, dropsy, astringent, antiseptic, liver problems, cough, diarrhea, dysentery, headache and stomachache, wounds, nose bleeding.
Papilionaceae	Dalbergia sissoo DC. UOG-822	Tali	T	Wild	Leaves	Juice, Decoction	0.45	0.15	Vomiting, piles, and obesity, eye pain, abdomen pain, gonorrhea, jaundice, skin diseases.
Solanaceae	Datura innoxia Mill. UOG-823	Datura	Н	Wild	Leaves	Juice, Smoke, Poultice	0.6	0.2	Snake bite, antiseptic, sedative, narcotic, asthma, dandruff, antispasmodic, boils.
Amaranthaceae	<i>Digera muricata</i> (L.) Mart UOG-824	Tandla	Н	Wild	Leaves, Flower, Seed	Paste, Decoction	0.73	0.36	Constipation, renal disorders, digestive problems, urinary disorders.
Sapindaceae	Dodonaea viscosa (L.) Jacq. UOG-825	Sanatha	S	Wild	Leaves	Infusion, Extract, Paste	0.75	0.25	Wound, abotificient, febrifuge, cold, sore throat, itching.

Euphorbiaceae	Euphorbia hirta L. UOG-826	Dudhi kalan	Н	Wild	Leaves, Latex, Whole plant	Paste, Decoction	0.55	0.41	Cough and asthma, diarrhea, wounds, inflammations and ulcers, warts, leucorrhea, skin problems.
Euphorbiaceae	Euphorbia prostrata Aiton. UOG-827	Dudhi	Н	Wild	Whole plant	Powder, Juice, Chewing, Decoction	0.33	0.16	Diabetes, labor pain, warts, abscesses, abortion, gonorrhea, headache.
Moraceae	Ficus auriculata Lour. UOG-828	Tossy	T	Wild	Leaves, Fruits, Roots, Latex, Bark	Paste, Juice, Powder, Infusion	0.88	0.36	High blood pressure, cuts, wounds, diarrhea, dysentery, cholera, mumps, vomiting, diabetes, jaundice.
Moraceae	Ficus benghalensis L. UOG-829	Bohr	Т	Wild	Leaves, Fruit, Hanging root, Milky latex, Bark	Powder, Milk, Extract, Infusion	0.94	0.55	Flu, spermatorrhoea, premature ejaculation, sexual desire, dysentery, diarrhea, diabetes, tonic, cooling.
Moraceae	Ficus palmata Forssk. UOG-830	Phagwar	T	Wild	Fruit, Leaves	Sap, Powder, Decoction	0.9	0.15	Laxative, demulcent, lung and bladder disorders, warts, diabetes, ulcers.
Moraceae	Ficus rasimosa L. UOG-835	Rumbal	Т	Wild	Leaves, Fruits, Latex, Root	Chewing, Decoction, Paste	0.85	0.28	Bile, diabetes and diarrhea, piles, stomachic, carminative, hemoptysis, tonsils.
Moraceae	Ficus religiosa L. UOG-836	Peepal	Т	Wild	Bark, Fruit, Leaves	Paste, Ash, Powder, Infusion, Decoction, Extract, Sap	0.77	0.45	Inflammation, diarrhea, dysentery, asthma, infections of skin and ulcers, cholera, wound, diabetes, scabies, cracked heals.
Moraceae	Ficus semicordata Buch Ham. ex Sm. UOG-837	Panjal	T	Wild	Fruit, leaves, Latex	Juice, Paste	0.82	0.48	Headache, fever, menstrual disorders, constipation.
Flacourtiaceae	Flacourtia indica (Burm. f.) Merr. UOG-838	Koko	S	Wild	Fruits, Leaves, Roots, Bark	Decoction, Ash, Paste	0.65	0.21	Diuretic, astringent, anthelmintic, snake bites, body pain, kidney problems, cough, diarrhea, arthritis, digestion, appetizer, jaundice, vomiting, nausea, headache,
Rubiaceae	Galium aparine L. UOG-839	Kori buti	Н	Wild	Leaves,Whol e plant	Paste, Juice, Extract	0.26	0.06	Kidney stones, skin troubles, face wash, wound, stop bleeding, anticancer.
Colchiaceae	Gloriosa superba L. UOG-840	Charkiara	Н	Wild	Tuber, Root, Leaves	Paste, Juice, Ash, Decoction, Sap	0.6	0.03	Stimulant, abortifacient, anthelmintic, leprosy, antidote to snake poison, earache, toothache, asthma, wounds, pimples, malaria, abdominal problems, reduce abortion.
Tiliaceae	<i>Grewia optiva</i> J. R. Drumm. UOG-841	Dahman	T	Wild	Leaves, Fruit, Bark	Extract, Sap	0.46	0.23	Smooth delivery, constipation, oxidative stress, neurological disorders, diabetes.
Celasteraceae	Gymnosporea royleana Wall. ex M. A. Lawson UOG-842	Pataki	S	Wild	Leaves, Seeds, Roots	Powder, Decoction, Infusion, Sap	0.33	0.16	Gastro-intestinal problems, dysentery, vermifuge, toothache, catarrh, sores, mouth infections, eye problems.

Araliaceae	Hedera nepalensis K. Koch UOG-843	Banjali	Climbi ng shrub	Wild	Leaves, Fruit	Decoction	0.53	0.26	Cathartic, stimulant, diaphoretic, febrile disorders, rheumatism, skin problems, diabetes.
Convolvulaceae	<i>Ipomea pes-tigridis</i> L. UOG-844	Pulichuvali	Н	Wild	Leaves, Seeds, Roots, Whole plant	Poultice, Smoke, Juice, Decoction	0.4	0.06	Boils, sores, pimples and tumors, bronchial spasm, dropsy, rabies dog bites, hemoptysis.
Acanthaceae	<i>Justicia adhatoda</i> L. UOG-845	Baikar	S	Wild	Leaves, Root	Juice, Decoction	0.8	0.33	Inflammation, antispasmodic, expectorant, cough, pneumonia, dysentery, diarrhea, glandular tumors.
Plantaginaceae	Nanorrhinum ramossisimum (Wall.) Betsche. UOG-846	Khunger booti	Н	Wild	Whole plant	Powder, Paste	0.56	0.28	Diabetes, diuretic, break kidney stones, fever, rheumatism, snake and scorpion bites, inflammation.
Anacardiaceae	Lannea coromandelica (Houtt.) Merr. UOG-847	Kamliya	T	Wild	Resin, Bark, Fruit, Leaves	Powder, Juice, Paste	0.46	0.23	Dysentery, fever, stomach pain, astringent, toothache, gum problems, inflammation, body pains, wounds, skin diseases, stop bleeding, tetanus.
Mimosaceae	Leucaena leucocephala (Lam.) de Wit. UOG-848	Babul	Т	Wild	Leaves, Root, Bark, Seeds	Decoction, Paste	0.66	0.16	Cough, measles, intestinal worms, abortifacient, diabetes.
Brassicaceae	Lepedium sativum L. UOG-849	Halon	Н	Cultivated	Leaves, Seeds	Chewed, Paste, Seeds, Decoction	0.71	0.41	Cough, asthma, sore throat and headache, chapped lips, sunburn, liver disorders, appetizer, digestive disorders.
Euphorbiaceae	Mallotus philippensis (Lam.) Mull. Arg. UOG-850	Kamela	T	Wild	Leaves,Fruit, Root, Bark	Powder, Juice, Decoction, Paste	0.88	0.51	Measles, mumps, threadworms, ascaris, anthelmintic, cathartic, purgative, carminative, bronchitis, jaundice, spleen enlargement, piles, skin diseases, ulcer, diarrhea.
Malvaceae	<i>Malva parviflora</i> L. UOG-851	Sonchal	Н	Wild	Whole plant, Seeds, Roots	Poultice, Decoction, Seeds	0.68	0.28	Inflammations, sores, boils, cough, bladder ulcer, dandruff, demulcent.
Malvaceae	Malvastrum coromandelianum (L.) Garcke UOG-852	Baddi Brear	S	Wild	Leaves, Flowers, Rhizome	Paste, Decoction, Powder	0.4	0.06	Dysentery, sores, inflammations, wounds, diaphoretic, carbuncles, dysentery, cough, lungs diseases, jaundice, fever, diarrhea, muscular pain.
Martyniaceae	<i>Martynia annua</i> L. UOG-853	Bhindoo	S	Wild	Leaves, Fruit	Juice, Paste	0.25	0.083	Epilepsy, sore throat, alexetric, insects bites, wounds.
Meliaceae	<i>Melia azedarach</i> L. UOG-854	Dahrek	T	Wild	Leaves, fruit, Bark, Root, Heart wood	Juice, Pulp, Infusion, Extract, Paste	0.95	0.31	Blood purification, tonic for stomach and liver, spleen enlargement, ascariasis, dandruff, eczema, ringworms, skin itching, malaria, antiseptic and febrifuge.

Lamiaceae	Mentha longifolia (L.) L. UOG-855	Jangli Podina	Н	Wild	Leaves, Flowering stem	Powder, Extract, Paste, Tea	0.92	0.38	Flu, fever, vomiting, dysentery, asthma, antiseptic, refrigerant, carminative, stimulant, diuretic, liver and spleen disorders, wounds.
Moringaceae	<i>Moringa oleifera</i> Lam. UOG-856	Suhanjana	Т	Cultivated	Leaves, Pods, Flowers, Roots	Pills, Extract, Pickle	0.85	0.28	Diabetes, rubefacient and vasccant, antipyretic, stomach disorders, high blood pressure.
Moraceae	Morus nigra L. UOG-857	Kala toot	Т	Wild	Leaves, Fruit, Bark, Root	Decoction, Juice, Raw fruit	0.9	0.15	Cough, anthelmintic, purgative, vermifuge, diarrhea, anemia, digestion, strengthen bones, improve immunity, cardiovascular disorders.
Apocynaceae	<i>Nerium oleander</i> L. UOG-858	Gandira	S	Wild	Bark, Leaves, Roots	Paste, Oil, Decoction, Powder	0.36	0.18	Arithritis, heart tonic, hemorrhoids, ulcers, skin diseases, scabies, inflammation, epilepsy, leprosy.
Oleaceae	Olea ferruginea Wall. ex Aitch. UOG-859	Kao	T	Wild	Leaves, roots	Extract, Decoction, Tea	0.84	0.35	Diabetes, toothache, antiseptic, astringent, stomachache, fever, malaria.
Lamiaceae	Rydingia limbata (Benth.) Scheen & V.A.Albert UOG-860	Chiti Ptaki	S	Wild	Leaves	Powder, Extract	0.33	0.16	Mouth ulcer, wounds, mouth sores, throat pains, eye and skin diseases.
Oxalidaceae	Oxalis corniculata L. UOG-861	Khati buti	Н	Wild	Leaves, Shoot, Whole plant	Paste, Extract, Juice	0.75	0.25	Scurvy, appetite, malaria, jaundice, hepatitis B, blood purification, abdominal pain, boils, abscesses wound, weeping eczema, inflammation.
Asclepiadaceae	<i>Periploca aphylla</i> Decne. UOG-862	Batta	S	Wild	Bark, Milky juice	Decoction, Juice, Paste	0.46	0.11	Purgative, stomachic, fever, blisters of pus and tumors stomachic, fever.
Euphorbiaceae	Phyllanthes emblica L. UOG-863	Amla	T	Wild	Fruit	Powder, Juice	0.93	0.23	Diabetes, high blood pressure, cooling, astringent, laxative, diuretic, diarrhea, dysentery and eye problems.
Euphorbiaceae	Phyllanthus niruri L. UOG-864	Jangli amli	Н	Wild	Fruit, Leaves, Root, Seeds	Poultice, Infusion, Paste, Seeds	0.35	0.11	Stones of urinary tract, dysentery, ulcers, inflammations, diuretic, diabetes, sores, wounds, ringworms, febrifuge, bruises.
Solanaceae	Physalis minima L. UOG-865	Sun berry	Н	Wild	Fruit, Leaves, Root, Whole plant	Juice, Extract, Paste, Chewed, Decoction	0.48	0.2	Appetizer, diuretic, laxative, tonic, anticancer, earache, headache, itches, febrifuge, vermifuge, abdomen pain.
Pinaceae	<i>Pinus roxburghii</i> Sarg. UOG-866	Cheer	Т	Wild	Leaves, Fruit, Resin	Extract	0.6	0.3	TB, chronic bronchitis and gangrin of lungs.
Plumbaginaceae	Plumbago zeylanica L. UOG-567	Chitra	S	Wild	Whole plant, Roots, Leaves	Juice, Decoction, Powder, Paste	0.25	0.083	Tuberculosis, syphilis, gonorrhea, throat, mouth and chest inflammations, diarrhea, dyspepsia, piles, scabies.

Fabaceae	Pueraria tuberosa (Willd.) DC.	Bandhari	Climbi	Wild	Root, Tuber	Paste, Powder	0.8	0.33	Cuts, inflammation, epilepsy, sperm count, skin complexion.
Euphorbiaceae	UOG-868 Ricinus communis L. UOG-869	Arnoli	Shrub S	Wild	Seeds	Paste, oil	0.86	0.21	Constipation, leprosy, syphilis, inflammation, carbuncles and boils, control birth.
Rhamnaceae	Rhamnus triquetra (Wall) Brandis UOG-870	Gount	S	Wild	Bark, Fruit	Juice, Paste	0.2	0.05	Diarrhea, dysentery, purify blood, scabies, boils.
Rosaceae	Rubus ellipticus Sm. UOG-871	Akhre	S	Wild	Fruit, Root	Paste, Juice	0.45	0.26	Carminative, tonic, wounds, fever, gastric problems, diarrhea, dysentery, cough, colic and sore throat, astringent.
Poaceae	Saccharum benghalense Retz. UOG-872	Saroot	Н	Wild	Aerial part, Root	Extract	0.6	0.3	Astringent, refrigerant, emollient, diuretic, purgative, aphrodisiac, treat burning sensation, dyspepsia, sexual weakness, piles, respiratory problems and gynaecological.
Asteraceae	Saussurea heteromalla (D. Don) Handel-Mazzetti UOG-873	Kali ziri	Н	Wild	Leaves, Roots, Seeds	Paste, Extract	0.4	0.2	Leucoderma, wounds, fever, colic, carminative, horse-bites.
Caryophyllaceae	Silene conoidea L. UOG-874	Dabri	Н	Wild	Leaves, whole plant	Juice	0.33	0.16	Ophthalmia, wounds, emollient, fumigant.
Asteraceae	Silybum marianum (L.) Gaertn. UOG-875	Kandyari	Н	Wild	Leaves, Seeds	Infusion, Extract, Seeds	0.73	0.18	Chest, throat infections, stimulant, expectorant, liver and gallbladder diseases, liver disorders, skin protection.
Brassicaceae	Sisybrium irio L. UOG-876	Khoob kalan	Н	Wild	Seeds, Aerial parts	Decoction, Poultice, Infusion, Extract, Seeds	0.45	0.26	Measles, small pox, typhoid fever, throat and chest affections, cholera, diarrhea, inflammation and wounds.
Solanaceae	Solanum americanum Mill. UOG-887	Kachmach	Н	Wild	Leaves, Fruit, Stems, Roots	Decoction, Juice, Extract, Infusion, Tincture	0.83	0.41	Digestive problems, jaundice, ulcer, skin problems dysentery, asthma, fever, boils, sores, wounds and leucoderma, toothache, neurologic pains, eye diseases, diarrhea, rabies, headache and ringworm.
Solanaceae	Solanum surattense Burm. f. UOG-888	Mokri	Н	Wild	Fruit, Leaves, Root	Decoction, Paste	0.86	0.43	Pneumonia, joints pain and other body pain, scabies, ringworm, expectorant, skin diseases.
Myrtaceae	Syzygium cumini (L.) Skeels. UOG-889	Tala	Т	Wild/Cultiva ted	Fruit, Seeds, Bark	Powder, Juice, Extract	0.9	0.45	Diabetes, diarrhea, asthma, bronchitis, ulcers, diarrhea and dysentery.
Combretaceae	Terminalia bellirica (Gaertn) Roxb. U0G-890	Baira	T	Wild	Fruit, Bark, Gum, Seed	Paste, Fruit, powder	0.84	0.35	Asthma, astringent, purgative, rheumatic swellings, diuretic, demulcent, inflammation, digestive, respiratory disorders, constipation.

Menispermaceae	Tinospora sinensis (Lour.) Merr. 891	Garon	Climbi ng Shrub	Wild	Stem, Bark, Root	Extract, Juice, Chew, Powder	0.93	0.23	Fever, aphrodisiac, antiperiodic, diarrhea, arithritis, asthma, diabetes.
Asteraceae	Traxacum campylodesG. E. Haglund UOG-892	Peeli buti	Н	Wild	Leaves, Roots, Fruits, Latex	Paste, Juice, Decoction, Extract	0.36	0.18	Inflammation, joints pain, diabetes, heart problems, liver disorders, intermittent fever, chronic hepatitis, hypochondria, laxative, promote appetite, jaundice and purify blood, boils and other skin infections.
Asteraceae	<i>Tridax procumbens</i> (L.) L. UOG-893	Kanphuli	Н	Wild	Leaves	Powder, Paste, Sap, Decoction	0.25	0.083	Antiseptic, dysentery, bronchial catarrh, diarrhea, diabetes, inflammation, bleeding, sores and ulcers.
Boraginaceae	Trichodesma indicum (L.) Lehm. UOG-894	Handusi	Н	Wild	Roots, leaves, whole plant	Juice, Paste	0.5	0.25	Ear pain, wound, cough, cold, fever, vomiting and urinary problems, dysentery, wounds, joints pain, inflammation.
Scrophulariaceae	Verbascum thapsus L. UOG-895	Gidar tobacco	Н	Wild	Leaves, Inflorescenc e, Root	Paste, Smoke, Tea, Ash, Decoction	0.73	0.36	Asthma, sore throat, cold, dysentery, hemorrhoids, inflammation, sunburn, cough, asthma, wounds.
Violaceae	Viola canescens Wall. UOG-896	Banfsha	Н	Wild	Flower, Root, Whole plant	Powder, Decoction, Extract	0.91	0.53	Fever, flu, constipation, laxative, skin abrations, jaundice.
Lythraceae	Woodfordia fruticosa (L.) Kurz. UOG-897	Tavi	S	Wild	Flowers, Leaves, Roots	Smoke, Extract, Powder, Juice	0.66	0.16	Vermifuge catarrh and headache, fever, tranquilizer, anticancer, dysentery, skin burning, headache.
Solanaceae	Withania somnifera (L.) Dunal. UOG-898	Ashgand	S	Wild	Root, Fruit, Leaves	Powder, Extract, Paste	0.93	0.46	Diuretic, tonic and aphrodisiac, sexual problems and promotes urination, spermatorrhoea, narcotics, ulcer, swelling, diuretic, joints pains, skin sore, inflammations, insomnia, stress and anxiety.
Rubiaceae	Wendlandia heynei (Schult.) Santapau & Merchant UOG-899	Okan	Т	Wild	Leaves, Fruits	Powder, Decoction	0.43	0.21	Heal wounds, amenorrhea, antispasmodic and febrifuge.
Rutaceae	Zanthoxylum armatum DC. UOG-900	Timber	S	Wild	Leaves,Fruit	Chewing, Paste	0.9	0.45	Stomach problems, condiment and carminative, toothache, tonic, stimulant and antirheumatic, musche spasms, chest problems, leucoderma.
Rhamnaceae	Ziziphus jujuba Mill. UOG-901	Jahnd	Т	Wild	Leaves, Fruit, Root	Decoction, Powder	0.45	0.26	Diabetes, menorrhagia, haemorrhages, seminal weakness, dyspepsia, fever, wounds, ulcers.
Rhamnaceae	Ziziphus oxyphylla Edge. UOG-902	Mimyaon	S	Wild	Root, Fruit, Leaves	Decoction, Juice	0.84	0.35	Jaundice, diabetes and liver problems, hypertension and gas troubles, allergy, intestinal worms.

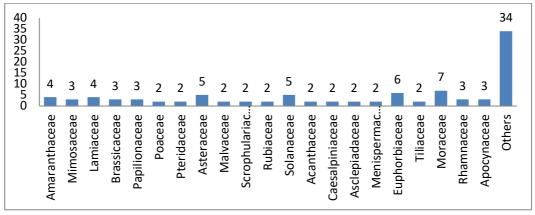


Figure 2. Graphical representation of family index (FI) with highest number of species used in present study area

Diversity of plant parts used

Total 16 plant parts were used in present study to prepare various traditional remedies for the cure of diverse ailments. The most frequently used plant parts for preparation of herbal remedies were leaves (80 species, 28%), followed by roots (53 species, 18%), fruits (34 species, 12%), bark and seeds (23 species, 8% in each), whole plant (22 species, 8%), stem (13 species, 4%), flower (10 species, 3%), wood and latex (9 species, 3% in each), resin (3 species, 1%), rhizome, pods, tuber, gum and aerial parts (2 species, 1% in each) (Figure 3). In most of the cases more than one part of the same plants were used for preparation of different herbal remedies. Similar findings were also recorded by the earlier studies which had been conducted in the region of Azad Jammu and Kashmir and Indonesia (Ishtiaq *et al.* 2021, Supiandi *et al.* 2019). Leaves are widely utilized in preparation of herbal medicines due to presence of active secondary metabolites (Ghorbani 2005, Bano *et al.* 2014) and leaves also useful for preparation of various herbal products in many communities around the world. Similarly leaves were dominant plant part used for preparation of herbal medicines in Kel village, Azad Jammu and Kashmir (Ahmad *et al.* 2017). The leaves are the most common and preferred components used in medical preparations due to their easy handling and stability (Rodrigues *et al.* 2020).

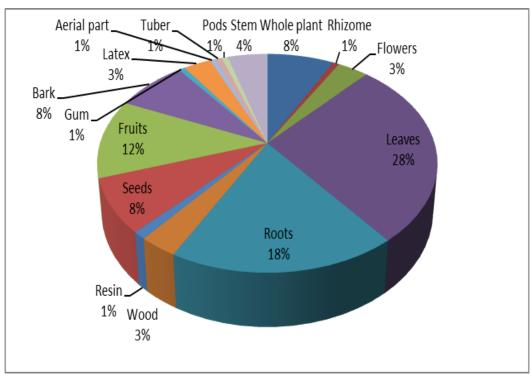


Figure 3. Percentage of plant parts used for preparation of herbal remedies

Diversity in mode of administration of herbal remedies

In present study total 18 kinds of mode of preparation of herbal remedies were used to cure various diseases. The most frequently preparation methods used for herbal remedies were paste (59 records, 59%), followed by decoction (54 records, 54%), powder and extract (34 records, 34% in each), juice (49 records, 49%), infusion (15 records, 15%), poultice (11 records, 11%), sap (8 records, 8%), Chewing (7 records, 7%), ash (5 records, 5%), oil (3 records, 3%), pickles (2 records, 2%), pills and tincture (1 records, 1% in each) (Figure 5). The dosage of herbal remedies were varied on the basis of disease type, age of patients, physical health of patients, severity of disease, and experience of herbal practitioners (hakims). Some of the plant parts were used with other ingredients like honey, water, butter or milk to cure various diseases. Faruque *et al.* (2018) reported that paste was the first highest mode of preparation in their study area.

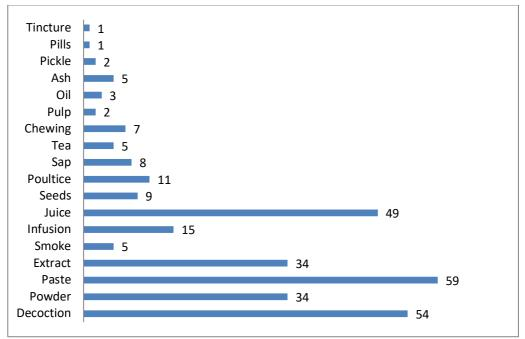


Figure 4. Mode of preparation used in present study area

Use Value (UV)

The use value (UV) index was applied to explore the ethno-botanical uses with respect to the previously reported medicinal plant species. In our study the calculated range of UV index was from 0.2 - 0.96. The highest UV was reported for *Cuscuta reflexa* Roxb (0.96), followed by *Melia azedarach* L. (0.95), *Ficus benghalensis* L. (0.94), *Tinospora sinensis* (Lour.) Merr. and *Withania somnifera* (L.) Dunal (0.93 each) and *Achyranthes aspera* L. (0.91) respectively (Table 2). The high use reports of species indicate a strong relationship and dependence of local people on indigenous flora to treat various diseases and livelihood (Kayani *et al.* 2014).

Relative Frequency of Citation (RFC)

In present study, RFC value of reported plant species ranged from 0.03 to 0.55. The RFC highest value was calculated for *Ficus benghalensis* L. (0.55), followed by *Achyranthes aspera* L. and *Viola canescens* Wall. (0.53 each), *Mallotus philippensis* (Lam.) Müll. Arg. (0.51) and *Ficus semicordata* Buch.-Ham. ex Sm. (0.48). The high RFC value of these medicinal plant species indicates that local people of study area use these plant species to cure various ailments and have a close association between local people and these plant species. The high RFC plant species were famous among local inhabitants of study area (Table 1). RFC indicates the importance of plant species with respect to information provided by local informants about use of plant species (Vitalini *et al.* 2013). Plant species having high RFC and UV should be exposed for further investigation such as pharmacological evaluation and phytochemical screening for commercial drug preparation (Mukherjee *et al.* 2012).

Informant Consensus Factor (ICF)

The ICF value was calculated against each disease category based on use reports, and it ranged from 0.21 to 0.68. The diseases were classified into 17 different categories (Table 2). The high range of ICF values recorded in study area confirms the higher dependability of local people on native flora especially for jaundice and hepatitis, cancer

and tumors, circulatory system disorders, nervous disorders whereas low ICF value for cardiac problems reflected lesser consistency of informer's knowledge (Lin & Mvelase 2002). Often few species have high use value and are only used for one disease category, reflecting high value of ICF (Madikizela *et al.* 2014), whereas the treatment of a particular disease category is conducted with high number of plant species confirms disagreement among the informants, reflecting a low value of ICF.

Fidelity Level (FL)

Plants having higher fidelity level (FL) value were mostly utilized on constant basis than those plants which had lower FL value. Species with high FL indicates their widespread use to treat a particular dominant disease of the area. In this study, the species having the highest FL value was Viola canescens Wall. (97.1%) used in fever, flu, cough, constipation, and jaundice (Farooq et al. 2019) followed by Withania somnifera (L.) Dunal. (96.6%) used in sexual problems, narcotics, ulcer, swellings, and joints pain, Phyllanthus emblica L. (96.4%) used in diabetes, high blood pressure, diarrhea, and dysentery, Cuscuta reflexa Roxb. (96.0%) used in fever, cough, blood purification, jaundice, skin problems, Melia azedarach L. (95.8) used in blood purification, malaria, skin disorders, febrifuge, Ficus auriculata Lour. (94.1%) used in high blood pressure, diabetes, jaundice, wounds, diarrhea, dysentery, vomiting, cholera, and mumps, Cathranthes roseus (L.) G. Don. (88.4%) used in diabetes, wounds, piles, high blood pressure, diarrhea, dysentery and anticancer, Carissa spinarum L. (87.5%) used in asthma, jaundice, kidney pain, cardiac problems, and liver disorders, Ziziphus oxyphylla Edgew. (85.7%) used in jaundice, diabetes, liver problems, allergy, and intestinal worms, Butea monosperma Taub. (82.3%) used in diarrhea, dysentery, ulcer, swellings, cold cough, boils, pimples, wound and abortion pain, Bauhinia variegata L. (78.9%) used in diarrhea, dysentery, skin problems, piles, and ulcer, Achyranthes aspera L. (66.6%) used in rheumatic, diabetes, cough, asthma, skin problems and toothache and Barleria cristata L. (56.5%) used in anemia, tooth pain, inflammation, diabetes, and fever. Plants having high value of Fidelity Level are recognized as model plants and hence can be used in further ethnopharmacological research (Hassan-Abdallah et al. 2013), (Table 3)

Multipurpose Species

In present study, out of 100 medicinal plant species, 30 species were used for other than medicinal purposes like vegetable, fruit, fodder, fuel, furniture, making agriculture tools, house thatching, walking sticks, hedge and fencing, construction, and handicrafts (Table 4). The number of uses varies from 2 to 7. The highest number of use plant is *Dodonaea viscosa* (L.) Jacq. that is use as fodder, fuel, hedge, and fencing, making agriculture tools, house thatching, walking sticks and handicrafts. The most common plant part use is wood and mostly plant species used as fuel (22%) (Table 8). Similarly, Ajaib *et al.* (2010) conducted ethnobotanical study of useful shrubs of District Kotli, Azad Kashmir in which plant species used as fuel, shelter, fodder, and agriculture tools.

Direct Matrix Ranking of Multipurpose Species (DMRMS)

In direct matrix ranking (DMR) (Table 5) of other than medicinal values of plants *Dodonaea viscosa* (L.) Jacq. ranked 1st according to information provided by 10 informants of study area, followed by *Pinus roxburghii* Sarg. (2nd), *Morus nigra* L. (3rd), *Olea ferruginea* Wall. ex Aitch. (4th), *Acacia modesta* Wall. (5th), *Grewia optiva* J.R.Drumm. ex Burret (6th), *Carissa spinarum* L. (7th), *Ficus auriculata* Lour. (8th), *Dalbergia sissoo* DC. (9th), *Bombax ceiba* L. (10th). According to Khan et al., (2012) *Morus nigra* L., *Ficus auriculata* Lour. And *Olea ferruginea* Wall. ex Aitch., *Morus nigra* L., *Grewia optiva* J.R. Drumm. ex Burret were used as fruit and fodder respectively like our study. Some plant species in our study were used as muswak to clean teeth such as *Dodonaea viscosa* (L.) Jacq., *Olea ferruginea* Wall. ex Aitch. *Zanthoxylum armatum* DC. and *Acacia modesta* Wall. Similar study conducted by Khan *et al.* (2011) ethnobotany of some useful plants of Poonch valley Azad Kashmir in which *Olea ferruginea* Wall. ex Aitch., *Acacia modesta* Wall. and *Zanthoxylum armatum* DC were used as muswak to clean teeth. Khan *et al.* (2010) described that *Dodonaea viscosa* (L.) Jacq.used as wound healing, astringent, house thatching, fuel wood, fencing, toothbrushes and house cleaning brushes like our findings. *Pinus roxburghii* Sarg. used as timber, fuel wood, house building and medicinal purposes (Khan *et al.* 2010). *Morus nigra* L. used as fodder, tonic, cough, throat irritation, making agriculture tools, furniture, and fuel (Ajaib & Khan 2014) like our study.

Table 2. Informant Consensus Factor (ICF) of most common disease categories

Use categories	Uses under each category	Nt	Nur	Nur-Nt	Nur-1	ICF
Respiratory disorders	Cough, asthma, pneumonia, cold, flu	42	54	12	53	0.22
Cardiovascular disorders	cardiac problems	16	20	4	19	0.21
Digestive disorders	Stomachic, digestant, dysentery, diarrhea, laxative, Constipation, dyspepsia, vomiting, cholera, nausea, appetizer	41	57	16	56	0.28
Skin problems	Skin irritation, boils, abscess, pimples, burns, inflammation, wound, lesions, sores, itches, warts, scabies, cracked heals	36	48	12	47	0.25
Sexual problems	Gonorrhea, Spermatorrhoea, premature ejaculation, sexual desire	14	18	4	17	0.23
Female problems	Menstrual disorder, regularize menstrual cycle, leucorrhea, menstruation bleeding, increase milk secretion, abortion, labor pain, gynecological disorder	11	20	9	19	0.47
Bites	Snake bites, scorpion bites, dog bites	24	38	14	37	0.37
Malaria and Fever	Malaria, fever, Dengue fever, typhoid fever	20	29	9	28	0.32
Cancer and tumors	Cancer and tumors	4	12	8	12	0.66
Diabetes	Diabetes	26	43	17	42	0.40
Jaundice and Hepatitis	Jaundice and Hepatitis	6	17	11	16	0.68
Pain	Joints pain, waist pain, toothache, stomachache, headache, backache, body pain, arthritis	32	51	19	50	0.38
Circulatory system disorders	Blood purifier, Blood cholesterol level, anemia, High blood pressure, blood poisoning	12	35	23	34	0.67
Ulcers	Mouth ulcer, kidney ulcer, bladder ulcer	14	27	13	26	0.5
Gastric problems	Carminative, anthelminthic, anthelmintics	16	32	16	31	0.51
Nervous disorders	Narcotics, painkillers, insomnia, sedative,	3	6	3	5	0.6
General disorders	Piles, tonic, stimulant, anti-fertility, kidney problems, eye problems, stop bleeding, antiseptic, antibacterial, expectorant, obesity, mumps, tetanus, liver disorders, epilepsy, Tuberculosis.	34	47	13	46	0.28

Table 3: Fidelity level (FL) values of commonly reported medicinal plants of study area

Scientific name	Local name	Disease categories	lp	lu	FL (%)
<i>Achyranthes aspera</i> L.	PuthKanda	Rheumatic, diabetic, cough, asthma, skin irritation, joints pains, piles, boil, abscess, stomach pain, digestant, pneumonia, toothache, anti-fertility.	12	18	66.6
<i>Barleria cristata</i> L.	Kali Barenker	Anemia, tooth pain, inflammation, wound, snake bite, fever, diabetes, tuberculosis, cold, flu, diaphoretic, antibacterial and expectorant.	13	23	56.5
<i>Bauhinia variegata</i> L.	Kalyar	Diarrhea, dysentery, wound, skin disorders, ulcers, worms, dyspepsia, piles, regularize menstrual cycle, carminative, obesity, laxative, anthelmintics, tonic.	15	19	78.9
<i>Butea monosperma</i> Taub.	Chachra	Diarrhea, dysentery, ulcers, swellings, ringworm, cold, cough, boils, pimples, wounds, leucorrhea, control bleeding, abortion pain, anthelminthic.	14	17	82.3
Carissa spinarum L.	Granda	Asthma, jaundice, kidney pain, cardiac problems, stimulant, urine blockage, urinary bladder, remittent fever, liver disorders, blood deficiencies, wounds, sores, stomachic, purgative	7	8	87.5
Catharanthus roseus (L.) G. Don.	Sada bahar	Diabetes, wounds, dysmenorrhea, piles, nasal and mouth bleeding, high blood pressure, irregular menstruation, dysentery, diarrhea, anticancer.	23	26	88.4
Cissampelos pareira L.	Battal Bel	Relief tooth pain, leucorrhea, snake bite, carminative, astringent, diuretic, expectorant, sedative, febrifuge, oblivion, gastrointestinal problems, fever, cold, typhoid fever, anti-conjunctivitis.	10	19	52.6
Cuscuta reflexa Roxb.	Neela tari	Astringent, purgative, anthelmintic, baldness, wound, anti-lice, hair tonic, diarrhea, itches, sores, gout, joint pains, skin itching, jaundice, skin diseases, cough, blood purification, fever, menstruation bleeding.	24	25	96.0
Ficus auriculata Lour.	Tossy	High blood pressure, cuts, wounds, diarrhea, dysentery, cholera, mumps, vomiting, diabetes, jaundice.	16	17	94.1
<i>Gloriosa superba</i> L.	Charkiara	Stimulant, abortifacient, anthelmintic, leprosy, antidote to snake poison, earache, toothache, asthma, wounds, pimples, malaria, abdominal problems, reduce abortion.	6	13	46.1
<i>Melia azedarach</i> L.	Dahrek	Blood purification, tonic for stomach and liver, spleen enlargement, ascariasis, dandruff, eczema, ringworms, skin itching, malaria, antiseptic and febrifuge.	23	24	95.8
<i>Phyllanthes emblica</i> L.	Amla	Diabetes, high blood pressure, cooling, astringent, laxative, diuretic, diarrhea, dysentery, and eye problems.	27	28	96.4
<i>Viola canescens</i> Wall.	Banfsha	Fever, flu, cough, constipation, laxative, skin abrasions, jaundice.	34	35	97.1
<i>Withania somnifera</i> (L.) Dunal.	Ashgand	Diuretic, tonic and aphrodisiac, sexual problems and promotes urination, spermatorrhoea, narcotics, ulcer, swelling, diuretic, joints pains, skin sore, inflammations, insomnia, stress, and anxiety.	29	30	96.6
<i>Ziziphus oxyphylla</i> Edgew	Mimyaon	Jaundice, diabetes and liver problems, hypertension and gas troubles, allergy, intestinal worms.	12	14	85.7

Table 4. Plant species having multipurpose used other than medicinal values

Plant species	Local name	Part used					(ultural	uses					No. of
			V	F	Fo	Fu	Fn	С	HF	AT	HT	S	HC	uses
Acacia modesta Wall.	Phalai	L, W	0	0	1	1	1	0	0	0	0	0	0	3
Albizzia lebbeck (L.) Bth.	Shirin	L, W	0	0	1	1	0	0	0	0	0	0	0	2
Bombax ceiba L.	Simbal	W, F	0	0	0	0	1	1	0	0	0	1	1	4
Bauhinia variegata L.	Kalyar	L, Fd	1	0	1	1	0	0	0	0	0	0	0	3
<i>Buddleja asiatica</i> Lour.	Bhati	W	0	0	0	1	0	0	0	0	0	1	0	2
Carissa spinarum L.	Granda	Wh, L, F	0	1	1	0	0	0	1	0	0	0	0	3
Dalbergia sissoo DC.	Tali	W	0	0	0	1	1	1	0	1	0	0	0	4
Dodonaea viscosa (L.) Jacq.	Sanatha	W	0	0	1	1	0	0	1	1	1	1	1	7
Ficus auriculata Lour.	Tossy	L, F, W	1	1	1	1	0	0	0	0	0	0	0	4
Ficus benghalensis L.	Bohr	L, F	0	1	1	0	0	0	0	1	0	0	1	4
<i>Ficus palmata</i> Forssk.	Phagwar	L, F	0	1	1	1	0	0	0	0	0	0	0	3
Ficus racemosa L.	Rumbal	L, F	1	1	1	1	0	0	0	0	0	0	0	4
<i>Ficus religiosa</i> L.	Peepal	L	0	0	1	1	0	0	0	0	0	0	0	2
Ficus semicordata BuchHam. ex Sm.	Panjal	L, F	0	1	1	1	0	0	0	0	0	0	0	3
Flacourtia indica (Burm. f.) Merr.	Koko	L, F	0	1	1	0	0	0	0	0	0	0	0	2
Grewia optiva J. R. Drumm.	Dahman	L, F, W	0	1	1	1	0	0	0	0	0	0	1	4
Leucaena leucocephala (Lam.) de Wit.	Babul	L, W	0	0	1	1	0	0	0	0	0	0	0	2
Mallotus philippensis (Lam.) Mull. Arg.	Kamela	W	0	0	0	1	0	0	0	1	0	1	0	3
<i>Melia azedarach</i> L.	Dahrek	L, W	0	0	1	1	1	0	0	0	0	0	0	3
<i>Morus nigra</i> L.	Kala toot	L, F, W	0	1	1	1	0	0	0	0	0	0	1	4
Olea ferruginea Wall. ex Aitch.	Kao	W	0	0	0	0	0	0	0	1	0	1	0	2
Pinus roxburghii Sarg.	Cheer	W	0	0	0	1	1	1	0	0	1	0	0	4
Rubus ellipticus Sm.	Akhre	Wh, F	0	1	0	0	0	0	1	0	0	0	0	2
Saccharum benghalense Retz.	Saroot	Cu	0	0	0	0	0	0	0	0	1	0	1	2
Wendlandia heynei (Schult.) Santapau & Merchant	Okan	W	0	0	0	1	0	1	0	0	1	0	0	3
Zanthoxylum armatum DC.	Timber	F, W	0	1	0	0	0	0	0	0	0	1	0	2
Ziziphus jujuba Mill.	Jahnd	L, F	0	1	1	0	0	0	0	0	0	0	0	2
Total			3	12	17	18	5	4	3	5	4	6	6	

Cultural uses: Vvegetable, F fruit, Fo fodder, Fu fuel, Fn furniture, C construction, HF hedges and fencing, AT agricultural tools, HT house thatching, S walking sticks, HC handicraft.

Part used: L leaves, W wood, Fd floral bud, F fruit, Wh whole plant, Cu culms.

Table 5. DMR of dominant woody plant species having other than medicinal values (information collected from 10 informants)

Uses	Dodoaeae viscosa	Pinus roxburghii	Dalbergea sissoo	Carissa spinarum	Ficus auriculata	Grewia optiva	Olea ferruginea	Acacia modesta	Bombax ceiba	Morus. nigra
V	0	0	0	0	6	0	0	0	0	0
F	0	8	0	10	10	4	0	0	0	10
Fo	10	0	0	10	8	10	8	10	0	10
Fu	10	10	10	0	6	10	7	10	3	10
Fn	0	9	10	0	0	0	0	10	0	0
AT	10	0	0	0	0	0	10	0	0	0
HT	8	7	0	0	0	0	0	0	0	0
С	0	8	0	0	0	0	0	0	0	0
HF	6	0	0	5	0	0	0	0	0	0
WS	7	0	0	0	0	0	9	0	2	0
НС	6	0	3	0	0	5	0	0	6	8
Total	57	42	23	25	24	29	34	30	11	38
Rank	1 st	2 nd	9 th	7 th	8 th	6 th	4 th	5 th	10 th	3 rd

Conclusion

It was concluded that the region of Tehsil Charhoi, District Kotli, AJ&K is rich source of wild medicinal plant species. The aim of the present research to explored ethnobotanical indigenous knowledge of present area. This research established the traditional knowledge of medicinal plants used in Tehsil Charhoi District Kotli AJ&K was low or facing erosion. There is, therefore, an urgent need to document this information, as it is rapidly disappearing due to influence of western medicines and other reasons and other reasons including socio-cultural issues and our exploitation coupled with rapid deforestation. The main reason of deforestation is fire. The fire force the other wild animals too migrate to other allied areas. Therefore, there is need to aware local people to stop happening of fire. Due to all these reasons, there is need to collect ethnobotanical data and published to develop a database of medicinal plants for future research and potential development of new drugs. This publication helps to save ethnobotanical data of this area for future generations. There is need to create awareness among the local people for the collection of these medicinal plants and control deforestation.

Declarations

List of abbreviations: Not applicable.

Ethical approval and consent to participate: This study was approved by the Departmental Research and Review Committee (DRRC) and Ethics Committee of Advanced Studies and Research Board (ASRB), University of Gujrat, Pakistan.

Consent for publication: Not applicable

Conflict of interests: The authors declare that they have no conflict of interests.

Funding: This research work did not receive any grant from funding agencies in the public, commercial, or not-for-profit sectors.

Authors' contributions: UA, KH designing of the study and proposed the study area; KH, MA and II participated in the collection of field data and identification of plant samples. MM and JZ identified the plant species reference herbarium and flora. JK analysed the data and wrote the initial draft of the manuscript. All the authors participated in writing and giving feedback on the manuscript and approved the final version of the manuscript.

Literature cited

Abbas W, Hussain W, Hussain W, Badshah L, Hussain K, Pieroni A. 2020. Traditional wild vegetables gathered by four religious groups in Kurram District, Khyber Pakhtunkhwa, North-West Pakistan. Genetic Resources and Crop Evolution 67(6):1521-1536.

Ahmad KS, Hamid A, Nawaz F, Hameed M, Ahmad F, Deng J, Akhtar N, Wazarat A, Mahroof S. 2017. Ethnopharmacological studies of indigenous plants in Kel village, Neelum Valley, Azad Kashmir, Pakistan. Journal of Ethnobiology and Ethnomedicine 13(1):1-6.

Ahmad KS, Kayani WK, Hameed M, Ahmad F, Nawaz T. 2012. Floristic diversity and ethnobotany of senhsa, district Kotli, Azad Jammu & Kashmir (Pakistan). Pakistan Journal of Botany 44:195-201.

Ahmad M, Khan MP, Mukhtar A, Zafar M, Sultana S, Jahan S. 2016. Ethnopharmacological survey on medicinal plants used in herbal drinks among the traditional communities of Pakistan. Journal of Ethnopharmacology 184:154-186.

Ajaib M, Abid A, Ishtiaq M. 2016. Ethnobotanical studies of wild plant resources of Puna Hills, District Bhimber, AJK. FUUAST Journal of Biology 6(2):257-264.

Ajaib M, Khan Z, Khan NA, Wahab M. 2010. Ethnobotanical studies on useful shrubs of district Kotli, Azad Jammu & Kashmir, Pakistan. Pakistan Journal of Botany 42(3):1407-1415.

Ajaib M, Khan Z. 2014. Ethnobotanical studies of useful trees of District Kotli, Azad Jammu and Kashmir. Biologia Pakistan 60(13):63-71.

Ajaib MU, Anjum MU, Malik NZ, Sidiqui MF. 2015. Ethnobotanical study of some plants of Darguti, tehsil Khuiratta, Azad Jammu and Kashmir. International Journal of Biological Research 3(9):101-107.

Akinyemi KO, Oluwa OK, Omomigbehin EO. 2006. Antimicrobial activity of crude extracts of three medicinal plants used in south-west Nigerian folk medicine on some food borne bacterial pathogens. African Journal of Traditional, Complementary and Alternative Medicines 3(4):13-22.

Altaf R, Bhatti KH, Mirza SA, Ajaib M, Ishtiaq M. 2019. Ethnomedicinal Study of Tehsil Wazirabad Gujranwala Punjab Pakistan. Pakistan Journal of Science 71(4):248-260.

Amiri MS, Joharchi MR. 2013. Ethnobotanical investigation of traditional medicinal plants commercialized in the markets of Mashhad, Iran. Avicenna Journal of Phytomedicine 3(3):243-254.

Amjad MS, Arshad M, Saboor A, Page S, Chaudhari SK. 2017. Ethnobotanical profiling of the medicinal flora of Kotli, Azad Jammu and Kashmir, Pakistan: Empirical reflections on multinomial logit specifications. Asian Pacific Journal of Tropical Medicine 10(5):503-514.

Amjad MS, Arshad M. 2014. Ethnobotanical inventory and medicinal uses of some important woody plant species of Kotli, Azad Kashmir, Pakistan. Asian Pacific Journal of Tropical Biomedicine 4(12):952-958.

Amjad MS, Qaeem MF, Ahmad I, Khan SU, Chaudhari SK, Zahid Malik N, Shaheen H, Khan AM. 2017. Descriptive study of plant resources in the context of the ethnomedicinal relevance of indigenous flora: A case study from Toli Peer National Park, Azad Jammu and Kashmir, Pakistan. PloS one 12(2):871-896.

Amjad MS, Zahoor U, Bussmann RW, Altaf M, Gardazi SM, Abbasi AM. 2020. Ethnobotanical survey of the medicinal flora of Harighal, Azad Jammu & Kashmir, Pakistan. Journal of Ethnobiology and Ethnomedicine 16(1):1-28.

Amjad MS. 2015. Ethnobotanical profiling and floristic diversity of Bana Valley, Kotli (Azad Jammu and Kashmir), Pakistan. Asian Pacific Journal of Tropical Biomedicine 5(4):292-299.

Anonymous. 2020. Annual rainfall, relative humidity and temperature of Tehsil Charhoi, District Kotli, Azad Jammu & Kashmir 2018-2020. Pakistan Metrological Department Jail Road Lahore, Pakistan.

Bano A, Ahmad M, Hadda TB, Saboor A, Sultana S, Zafar M, Khan MP, Arshad M, Ashraf MA. 2014. Quantitative ethnomedicinal study of plants used in the skardu valley at high altitude of Karakoram-Himalayan range, Pakistan. Journal of Ethnobiology and Ethnomedicine 10(1):1-8.

Calixto JB. 2005. Twenty-five years of research on medicinal plants in Latin America: a personal view. Journal of Ethnopharmacology 100(1-2):131-134.

Calzada F, Bautista E. 2020. Plants used for the treatment of diarrhoea from Mexican flora with amoebicidal and giadicidal activity, and their phytochemical constituents. Journal of Ethnopharmacology 253:112-176.

Ch MI, Ahmed F, Maqbool M, Hussain T. 2013. Ethnomedicinal inventory of flora of maradori valley, district forward Khahuta, Azad Kashmir, Pakistan. *American Journal* of *Research Communication* 1(6):239-261.

Chitme HR, Chandra R, Kaushik S. 2004. Studies on anti-diarrhoeal activity of *Calotropis gigantea* R. Br. in experimental animals... *Journal* of *Pharmaceutical Sciences* 7(1):70-85.

Farooq A, Amjad MS, Ahmad K, Altaf M, Umair M, Abbasi AM. 2019. Ethnomedicinal knowledge of the rural communities of Dhirkot, Azad Jammu and Kashmir, Pakistan. Journal of Ethnobiology and Ethnomedicine 15(1):1-30.

Faruque MO, Uddin SB, Barlow JW, Hu S, Dong S, Cai Q, Li X, Hu X. 2018. Quantitative ethnobotany of medicinal plants used by indigenous communities in the Bandarban District of Bangladesh. Frontiers in pharmacology 9(1):40-56.

Ghorbani A. 2005. Studies on pharmaceutical ethnobotany in the region of Turkmen Sahra, north of Iran:(Part 1): General results. Journal of Ethnopharmacology 102(1):58-68.

Giday M, Asfaw Z, Woldu Z. 2009. Medicinal plants of the Meinit ethnic group of Ethiopia: an ethnobotanical study. Journal of Ethnopharmacology 124(3):513-521.

Hassan-Abdallah A, Merito A, Hassan S, Aboubaker D, Djama M, Asfaw Z, Kelbessa E. 2013. Medicinal plants and their uses by the people in the Region of Randa, Djibouti. Journal of ethnopharmacology 148(2):701-713.

Ishtiaq M, Mahmood A, Maqbool M. 2015. Indigenous knowledge of medicinal plants from Sudhanoti district (AJK), Pakistan. Journal of Ethnopharmacology 168:201-207.

Ishtiaq M, Maqbool M, Ajaib M, Ahmed M, Hussain I, Khanam H, Mushtaq W, Hussain T, Azam S, Hayat Bhatti K, Ghani A. 2021. Ethnomedicinal and folklore inventory of wild plants used by rural communities of valley Samahni, District Bhimber Azad Jammu and Kashmir, Pakistan. PloS one 16(1):243-251.

Ishtiaq M, Maqbool M, Hussain T, Shah A. 2013. Role of indigenous knowledge in biodiversity conservation of an area: a case study on tree ethnobotany of Soona Valley, District Bhimber Azad Kashmir, Pakistan. Pakistan Journal of Botany 45(157):245-56.

Kayani S, Ahmad M, Zafar M, Sultana S, Khan MP, Ashraf MA, Hussain J, Yaseen G. 2014. Ethnobotanical uses of medicinal plants for respiratory disorders among the inhabitants of Gallies–Abbottabad, Northern Pakistan. Journal of Ethnopharmacology 156:47-60.

Khan MA, Khan MA, Hussain M, Ghulam GM. 2010. An ethnobotanical inventory of himalayan region poonch valley azad kashmir (Pakistan). Ethnobotany Research and Applications 8:107-123.

Khan MA, Khan MA, Mujtaba G, Hussain M. 2012. Ethnobotanical study about medicinal plants of Poonch valley Azad Kashmir. Journal of Animal and Plant Sciences 22(2):493-500.

Khan MA, Khan SA, Qureshi MA, Ahmed G, Khan MA, Hussain M, Ghulam GM. 2011. Ethnobotany of some useful plants of Poonch Valley Azad Kashmir. Journal of Medicinal Plants Research 5(26):6140-6151.

Kritikar KR, Basu BD. 2001. Indian medicinal plants with illustrations, Dehradun: Oriental Enterprises 4(1):10-61.

Lin J, Puckree T, Mvelase TP. 2002. Anti-diarrhoeal evaluation of some medicinal plants used by Zulu traditional healers. Journal of Ethnopharmacology 79(1):53-56.

Madikizela B, Ndhlala AR, Finnie JF, Van Staden J. 2014. Antimycobacterial, anti-inflammatory and genotoxicity evaluation of plants used for the treatment of tuberculosis and related symptoms in South Africa. Journal of Ethnopharmacology 153(2):386-391.

Mahmood A, Mahmood A, Shaheen H, Qureshi RA, Sangi Y, Gilani SA. 2011. Ethnomedicinal survey of plants from district Bhimber Azad Jammu and Kashmir, Pakistan. Journal of Medicinal Plants Research 5(11):2348-2360.

Malik AY, Singh D. 2019. Ethnobotanical and ethnoveterinary importance of plants of scrub areas of Dachigam national park, Jammu and Kashmir, India. Asian Journal of Pharmaceutical Clinical Research 12(3):582-586.

Miller AG, Nyberg JA. 1995. Collecting herbarium vouchers. Royal Botanic Garden, Edinburgh EH3 5LR, UK, 561-573.

Mukherjee PK, Nema NK, Venkatesh P, Debnath PK. 2012. Changing scenario for promotion and development of Ayurveda—way forward. Journal of Ethnopharmacology 143(2):424-434.

Qureshi RA, Gilani SA, Ashraf M. 2007. Ethnobotanical studies with special reference to plants phenology at Sudhan Gali and Ganga Chotti Hills (District Bagh, AK). Electronic Journal of Environmental, Agricultural and Food Chemistry 6(7):2207-2215.

Rao RN, Henry AN. 1997. The Ethnobotany of Eastern Ghats in Andhra Pradesh, India. Botanical Survey of India, Calcutta 259(5):12-16.

Rashid A, Arshad M. 2002. Medicinal plant diversity, threat imposition and interaction of a mountain people community. In Proceeding of Workshop on Curriculum Development in Applied Ethnobotany. Published by the Ethnobotany Project, WWF Pakistan 3(1):84-90.

Rehman A, Hussain K, Nawaz K, Arshad N, Iqbal I, Ali SS, Nazeer A, Bashir Z, Jafar S, Arif U. 2020. Indigenous knowledge and medicinal significance of seasonal weeds of district Gujrat, Punjab, Pakistan. Ethnobotany Research and Applications 20(2):1-9.

Rodrigues E, Cassas F, Conde BE, Da Cruz C, Barretto EH, Dos Santos G, Figueira GM, Passero LF, Dos Santos MA, Gomes MA, Matta P. 2020. Participatory ethnobotany and conservation: a methodological case study conducted with quilombola communities in Brazil's Atlantic Forest. Journal of Ethnobiology and Ethnomedicine 16(1):1-12.

Saghir IA, Awan AA, Majid S. 2001. Ethnobotanical Studies of Chikar and its Allied Areas of District Muzaffarabad. Online Journal of Biological Sciences.1(12):1165-1170.

Shabir A, Naveed I, Uneeza J, Noor UA, Hina J, Farhat Y. 2017. Ethno botanical Wisdom of Inhabitant of Devi Galli Azad Kashmir. *Biomedical Journal* of *Scientific* & Technical *Research*1(6):1618-1627.

Sulaiman SS, Khan S, Bussmann RW, Ali M, Hussain D, Hussain W. 2020. Quantitative Ethnobotanical Study of Indigenous Knowledge on Medicinal Plants Used by the Tribal Communities of Gokand Valley, District Buner, Khyber Pakhtunkhwa, Pakistan. Plants 9(8):1-10.

Supiandi MI, Zubaidah S, Mahanal S, Julung H, Ege B. 2019. An ethnobotanical study of medicinal plants used by Dayak Desa from Tintau Menuah forest and Genik Luak Bukit Bang. Medicinal Plants-International Journal of Phytomedicines and Related Industries 11(3):292-306.

Tesfaye S, Belete A, Engidawork E, Gedif T, Asres K. 2020. Ethnobotanical study of medicinal plants used by traditional healers to treat cancer-like symptoms in eleven districts, Ethiopia. Evidence-Based Complementary and Alternative Medicine 46(4):506-522.

Umair M, Altaf M, Abbasi AM. 2017. An ethnobotanical survey of indigenous medicinal plants in Hafizabad district, Punjab-Pakistan. PloS one 12(6):1-22.

Vitalini S, Iriti M, Puricelli C, Ciuchi D, Segale A, Fico G. 2013. Traditional knowledge on medicinal and food plants used in Val San Giacomo (Sondrio, Italy) - An alpine ethnobotanical study. Journal of Ethnopharmacology 145(2):517-529.

Wagay NA, 2014. Medicinal flora and Ethno-botanical knowledge of Baramulla Tehsil in Jammu and Kashmir, India. International Journal of Advanced Biotechnology and Research, 5(3):539-546.

Wagh VV, Jain AK. 2020. Ethnopharmacological survey of plants used by the Bhil and Bhilala ethnic community in dermatological disorders in Western Madhya Pradesh, India. Journal of Herbal Medicine. 19:100-134.

Yeung AWK, Heinrich M, Kijjoa A, Tzvetkov NT, Atanasov AG. 2020. The ethnopharmacological literature: An analysis of the scientific landscape. Journal of Ethnopharmacology, 250:112-124.